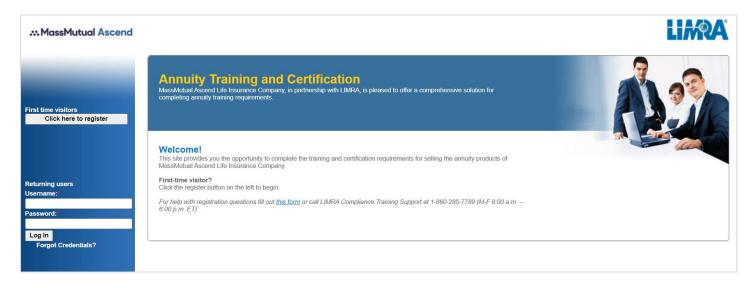


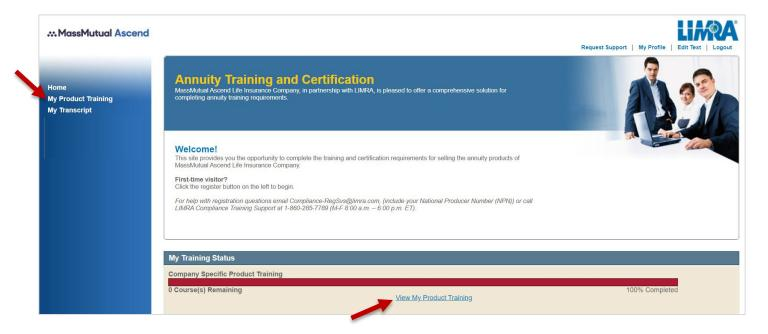
## **NAIC Training Instructions**

Regardless of whether your state has adopted the 2010 NAIC Suitability in Annuity Transactions Model or not, you will need to complete this training as required by MassMutual Ascend compliance. If you are a first-time user, please select "Click here to register." If you have questions, please contact the Marketing & Sales desk at (888) 504-7109.

To access MassMutual Ascend NAIC training, visit https://naic.pinpointglobal.com/MMAFI/Apps/Default.aspx



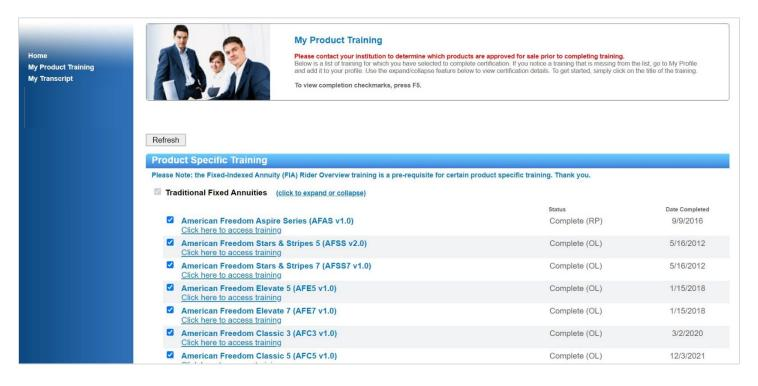
- 1. Either: log in using your **NPN number** and previously established password *or* register as a First-time visitor.
- 2. To register (enter all required information as indicated with \* next to the field):
  - a. Even if you know your National Producer Number, you must use the Lookup NPN using NIPR button.
  - b. Select all states in which you are licensed to sell annuities.
  - c. Create your password.
- 3. Once you are logged in, you will find My Product Training listed on the left side and bottom of the screen.



1 Last Updated 9.24.22



- 4. You only have to complete the product-specific training for products you plan to sell.
  - a. Please note: the FIA Rider Overview training video is a pre-requisites for certain fixed-indexed annuity products. If you click on a product-specific training video and it will not open, then it has the FIA Rider Overview as a pre-requisite.
- 5. Then complete the appropriate product-specific training video(s). Please note: there is **NO sound** in our videos.



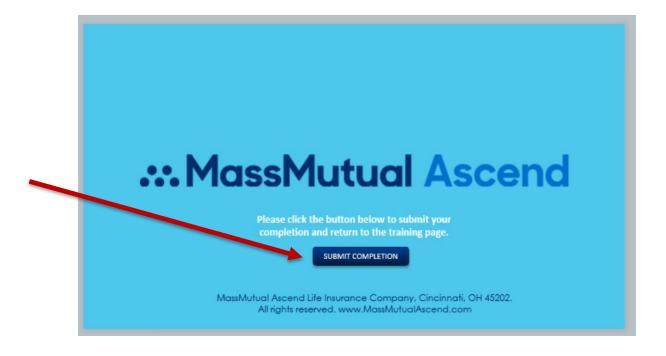
 When you reach the end of your selected video, in order to meet the compliance regulation, you must check the attestation box, then click the submit button to confirm understanding of the training content.

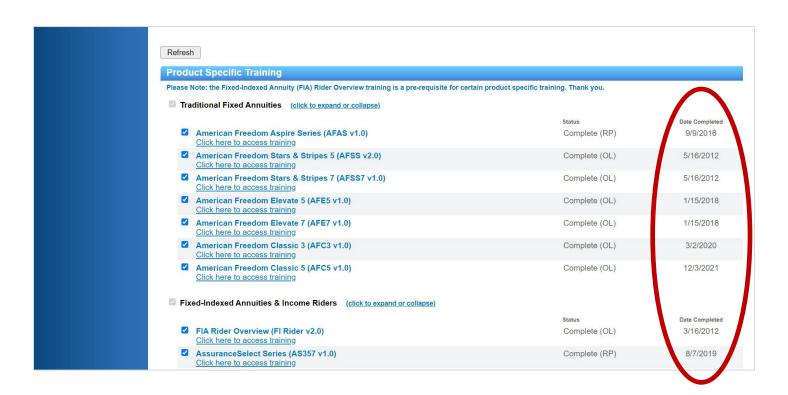


2 Last Updated 9.24.22



7. Finally, click the **Submit Completion** button to receive credit for completing the training course. This button automatically closes the video window and awards credit. You will then see your completion date listed on the right-hand side of the product-specific training page, as indicated below.





3 Last Updated 9.24.22